

#### **INVEST IN FINLAND RESULTS 2019**



**37 customers** 



**1025 Proactive contacting** 



+1556 **M€** (+228% from 2018)



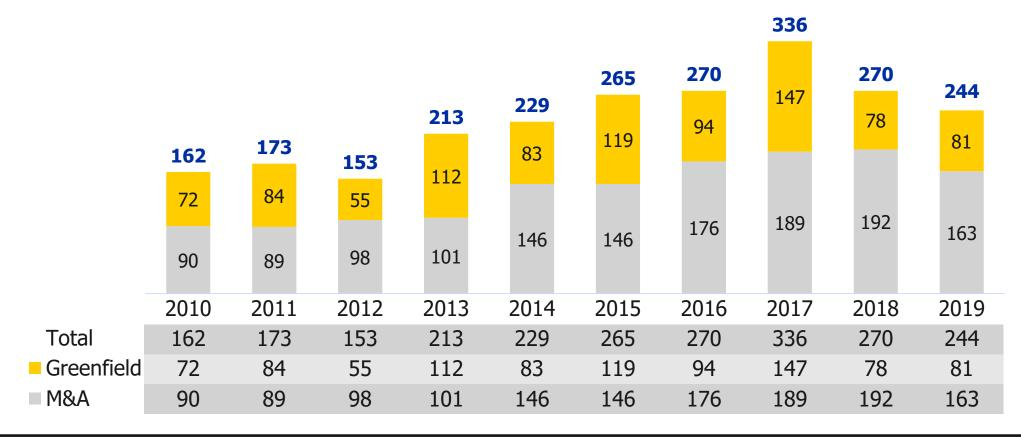
95 First visits to Finland



**921 jobs** 

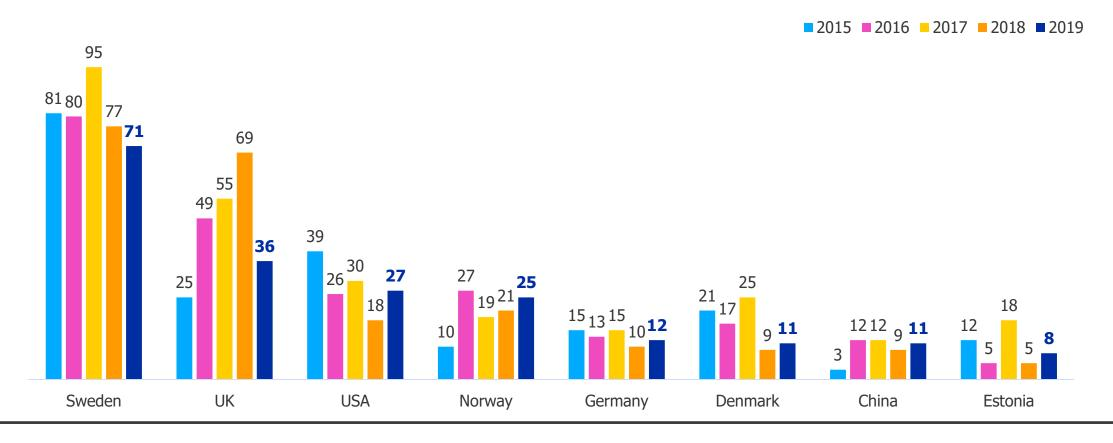


#### **NEW AND ACQUIRED ESTABLISHMENTS BY** FOREIGN OWNED COMPANIES IN FINLAND 2010— 2019



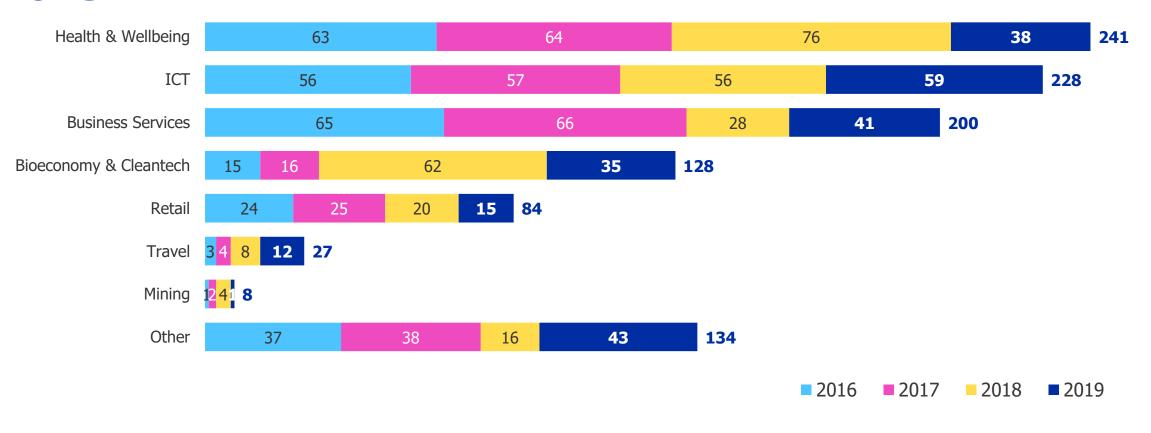


# NEW & AQUIRED FOREIGN OWNED ESTABLISHMENTS BY ULTIMATE PARENT'S COUNTRY IN FINLAND 2015—2019

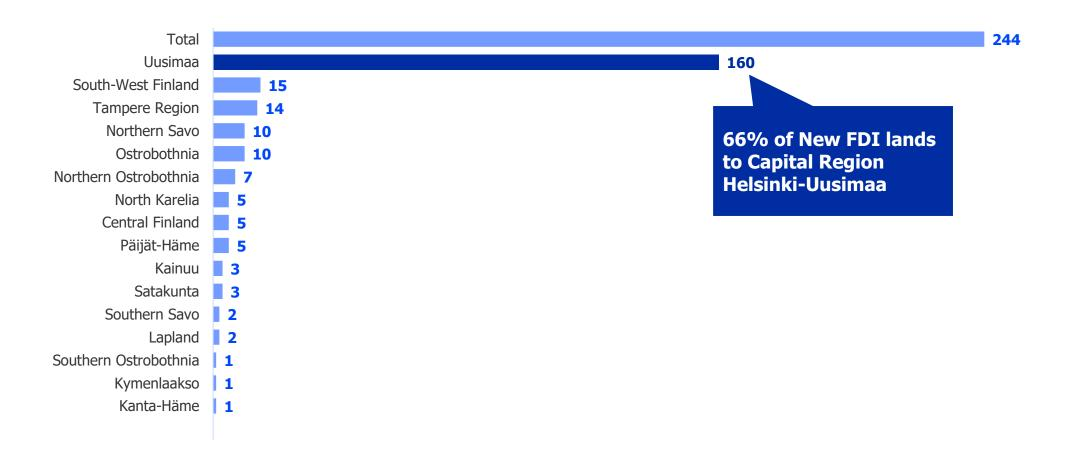




### NEW & ACQUIRED FOREIGN OWNED ESTABLISHMENTS BY INDUSTRY IN FINLAND 2016— 2019



#### **NEW FDI BY FINNISH REGIONS 2019**



#### **FOREIGN OWNED COMPANIES IN FINLAND 2018**



Turnover **96** billion euro



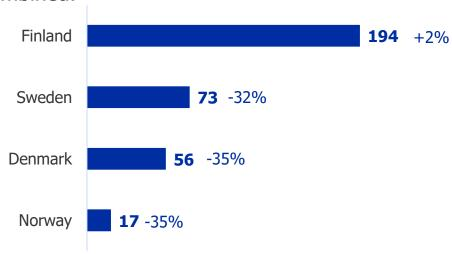
4 382 companies



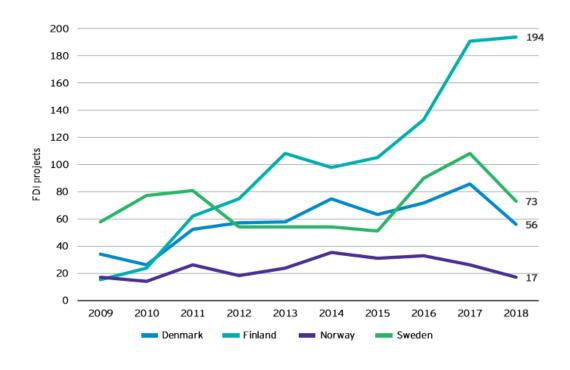
**% 17,8** of workforce

# FINLAND NRO. 1 FDI DESTINATION FOR FDI PROJECTS IN NORDICS 2018

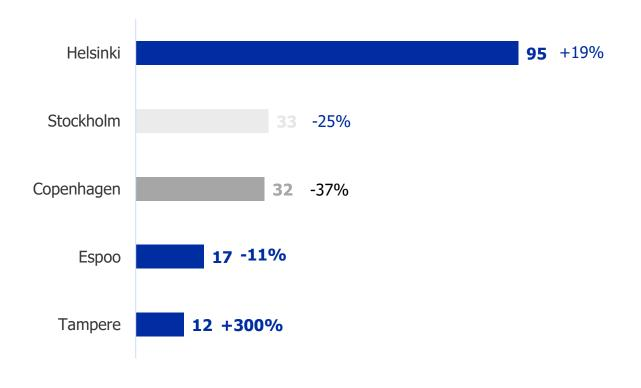
Finland strengthened its dominance as the Nordics' leading FDI country by topping the Nordic FDI leaderboard in 2018 for the 7<sup>th</sup> consecutive year measured by number of projects secured. Finland secured more FDI in 2018 than the other Nordic countries combined.



Total number of FDI projects captured by each Nordic country (2009-18)



### HELSINKI POWERED AS THE MOST ATTRACTIVE LOCATION FOR FDI PROJECTS IN NORDICS



In terms of the number of FDI projects secured in 2018, Helsinki continued to outperform the other Nordic cities with 95 projects (vs. 80 in 2017). This means that Helsinki alone secured 28% of foreign investment into the Nordics and attracted more projects than the remaining top 5 cities combined. In comparison with other European destinations, Helsinki maintained its status as a top 10 FDI city for the third year running.

## BUSINESS **FINLAND**