BUSINESS FINLAND



NEW FDI TO FINLAND 2020

Carries and the states

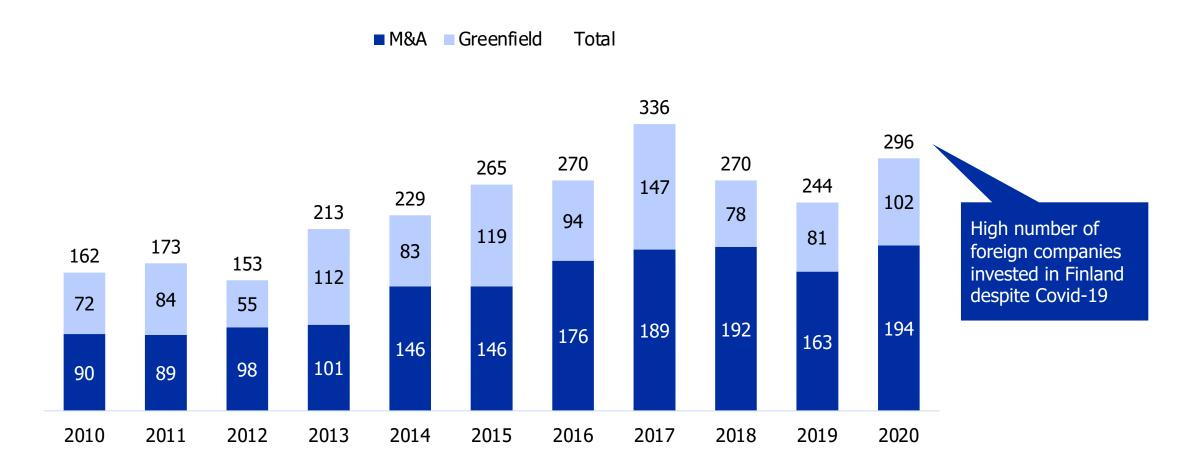
Annabella Polo 23.2.21

INVEST IN FINLAND RESULTS 2020

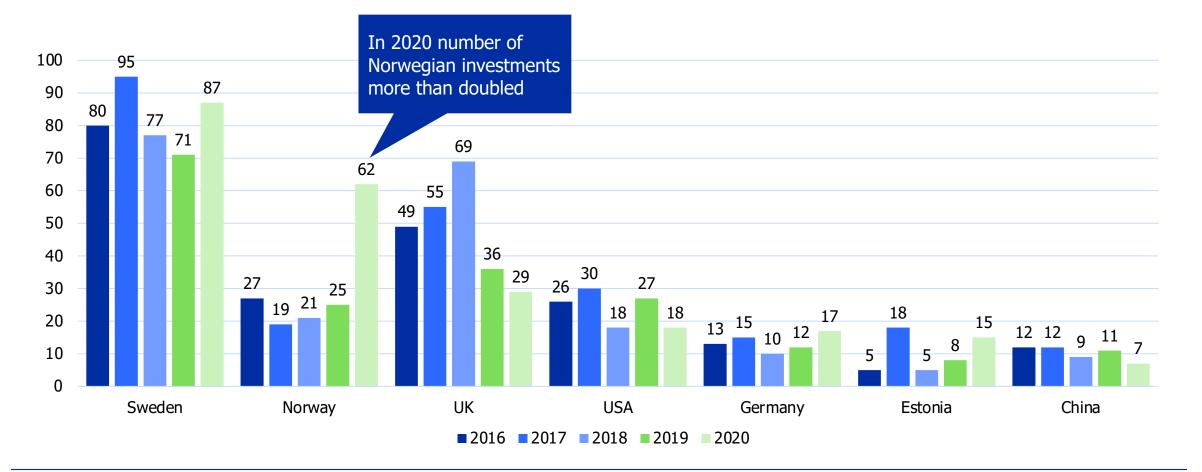




NEW AND ACQUIRED ESTABLISHMENTS BY **FOREIGN OWNED COMPANIES** IN FINLAND 2010–2020

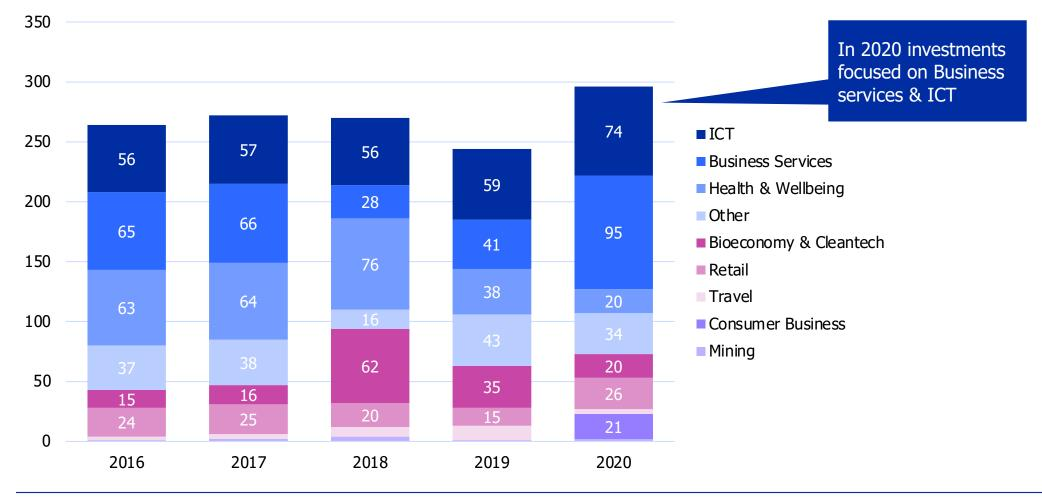


NEW & AQUIRED FOREIGN OWNED ESTABLISHMENTS BY **ULTIMATE PARENT'S COUNTRY** IN FINLAND 2016–2020



FDI LANDSCAPE IN FINLAND

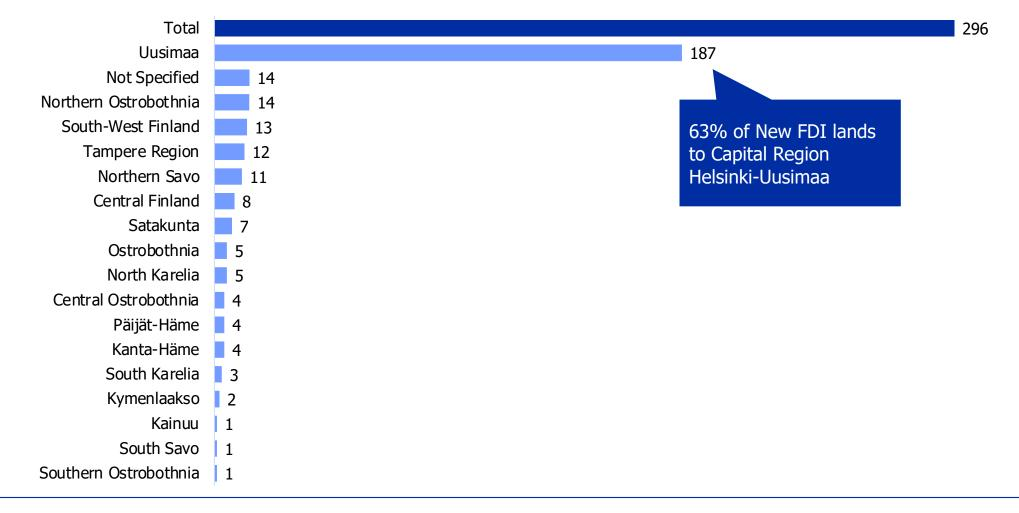
NEW & ACQUIRED FOREIGN OWNED ESTABLISHMENTS BY **INDUSTRY** IN FINLAND 2016–2020



Source: Business Finland, Invest in Finland


FDI LANDSCAPE IN FINLAND

NEW FDI BY FINNISH REGIONS 2020



S Source: Business Finland, Invest in Finland

FOREIGN OWNED FIRMS ACCOUNT FOR 1% OF ALL FIRMS IN FINLAND, BUT...



BUSINESSSource: Statistics Finland 2020FINLANDNext update 16.12.2021

ESTIMATED CONTRIBUTION OF FOREIGN OWNED COMPANIES IN FINLAND IN 2019

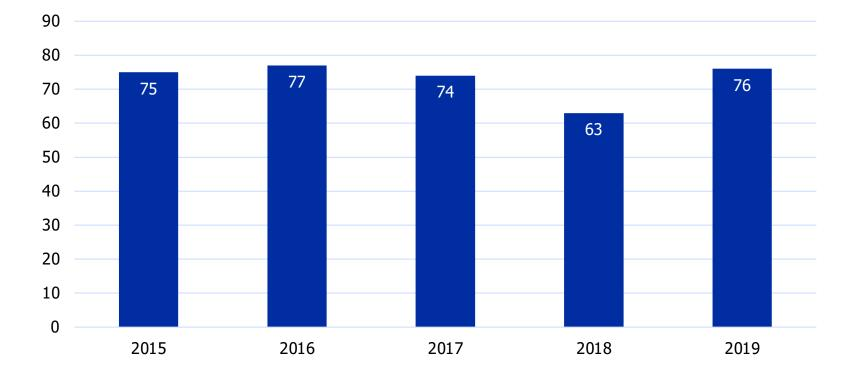
TURNOVER, EUR	CORPORATE TAX, EUR	VAT, EUR
94 600 000 000	1 400 000 000	15 500 000 000
EXPORTS, EUR	EMPLOYEES	VALUE ADDED, EUR
35 000 000 000	319 000	23 400 000 000





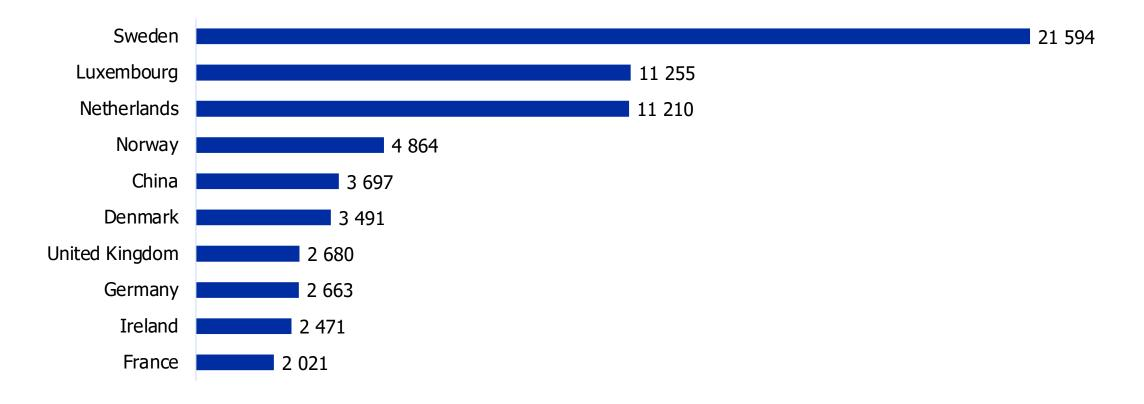
Source: Finnish Tax Administration 2020, Business Finland

FDI INWARD STOCK OF FOREIGN DIRECT INVESTMENTS EUR billion 2015-2019



BUSINESSSource: Statistics Finland 2020FINLANDNext update 17.9.2021

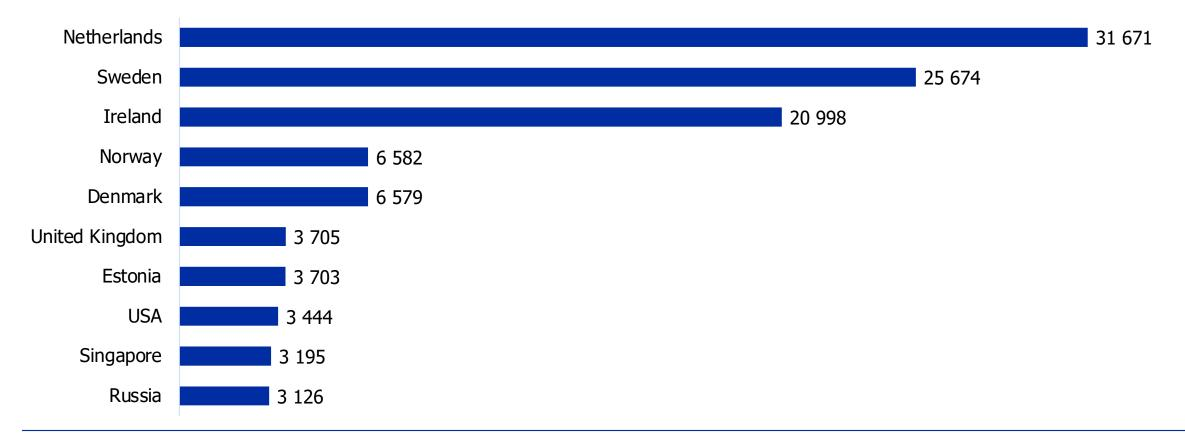
FDI INWARD STOCK 2019 TOP 10 IMMEDIATE INVESTOR COUNTRY by eur million



BUSINESSSource: Statistics Finland 2020FINLANDNext update 17.9.2021

FDI LANDSCAPE IN FINLAND

FDI OUTWARD STOCK 2019 **TOP 10 DESTINATION COUNTRY** by eur million



BUSINESSSource: Statistics Finland 2020FINLANDNext update 17.9.2021